THE TALMAX® FRAMED 144 LAYOUT MODULE

144 LAYOUT MONOCRYSTALLINE MODULE

PRODUCTS TSM-DE17M(II) POWER RANGE



435-455W POWER OUTPUT RANGE

20.8%

0~+5W POSITIVE POWER TOLERANCE

Founded in 1997, Trina Solar is the world's leading total solution provider for solar energy. With local presence around the globe, Trina Solar is able to provide exceptional service to each customer in each market and deliver our innovative, reliable products with the backing of Trina as a strong, bankable brand. Trina Solar now distributes its PV products to over 100 countries all over the world. We are committed to building strategic, mutually beneficial collaborations with installers, developers, distributors and other partners in driving smart energy together.

Comprehensive Products and System Certificates

IEC61215/IEC61730/IEC61701/IEC62716 ISO 9001: Quality Management System ISO 14001: Environmental Management System ISO14064: Greenhouse Gases Emissions Verification ISO45001: Occupational Health and Safety Management System





High power Mono Perc

- Up to 455W front power and 20.8% module efficiency with half-cut and MBB (Multi Busbar) technology bringing more BOS savings
- Lower resistance of half-cut and good reflection effect of MBB ensure high power

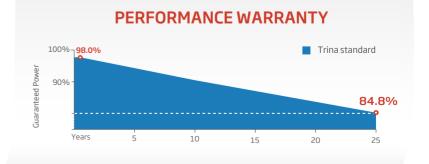
High reliability

- Ensured PID resistance through cell process and module material control
- Resistant to salt, acid and ammonia
- Mechanical performance: Up to 5400 Pa positive load and 2400 Pa negative load

777


High energy generation

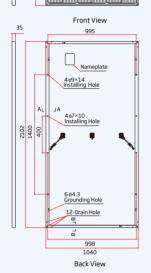
- Excellent IAM and low light performance validated by 3rd party with cell process and module material optimization
- Lower temp coefficient (-0.36%) and NMOT bring more energy leading to lower LCOE
- Better anti-shading performance and lower operating temperature



TALLMAX®

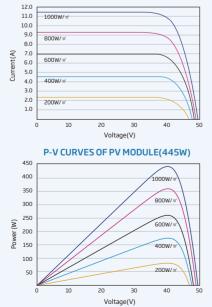
DIMENSIONS OF PV MODULE(mm)





Silicon Sealant Laminate JS A-A B-B

I-V CURVES OF PV MODULE(445W)





ELECTRICAL DATA (STC)

Peak Power Watts-P _{MAX} (Wp)*	435	440	445	450	455
Power Tolerance-P _{MAX} (W)	0~+5				
Maximum Power Voltage-V _{MPP} (V)	40.5	40.7	40.8	41.0	41.2
Maximum Power Current-Impp (A)	10.74	10.82	10.90	10.98	11.06
Open Circuit Voltage-Voc (V)	49.0	49.2	49.4	49.6	49.8
Short Circuit Current-Isc (A)	11.31	11.39	11.46	11.53	11.61
Module Efficiency ηm (%)	19.9	20.1	20.4	20.6	20.8

STC: Irradiance 1000W/m², Cell Temperature 25°C, Air Mass AM1.5. *Measuring tolerance: ±3%.

ELECTRICAL DATA (NMOT)

Maximum Power-P _{MAX} (Wp)	329	333	336	340	344
Maximum Power Voltage-V _{MPP} (V)	38.2	38.4	38.5	38.7	38.9
Maximum Power Current-Impp (A)	8.61	8.68	8.73	8.80	8.86
Open Circuit Voltage-Voc (V)	46.3	46.4	46.6	46.8	47.0
Short Circuit Current-Isc (A)	9.11	9.17	9.23	9.28	9.35

NMOT: Irradiance at 800W/m², Ambient Temperature 20°C, Wind Speed 1m/s.

MECHANICAL DATA

Solar Cells	Monocrystalline
Cell Orientation	144 cells (6 × 24)
Module Dimensions	2102 ×1040× 35 mm (82.76 × 40.94 × 1.38 inches)
Weight	24.0 kg (52.9lb)
Glass	3.2 mm (0.13 inches), High Transmission, AR Coated Heat Strengthened Glass
Encapsulant Material	EVA
Backsheet	White
Frame	35 mm (1.38 inches) Anodized Aluminium Alloy
J-Box	IP 68 rated
Cables	Photovoltaic Technology Cable 4.0mm² (0.006 inches²), Portrait: N 280mm/P 280mm(11.02/11.02inches) Landscape: N 1400 mm /P 1400 mm (55.12/55.12 inches)
Connector	TS4

TEMPERATURE RATINGS			
	NMOT (Nominal Module Operating Temperature)	41°C (±3°C)	
	Temperature Coefficient of PMAX	- 0.36%/°C	
	Temperature Coefficient of Voc	- 0.26%/°C	
	Temperature Coefficient of Isc	0.04%/ °C	

(Do not connect Fuse in Combiner Box with two or more strings in parallel connection)

WARRANTY	
12 year Product Workmanship Wa	rranty
25 year Power Warranty	
2% first year degradation	
0.55% Annual Power Attenuation	1
(Please refer to product warranty for details)

Operational Temperature	-40~+85°C
Maximum System Voltage	1500V DC (IEC)
Max Series Fuse Rating	20A

PACKAGING CONFIGUREATION

Modu	lles	per bo	x: 30 pie	eces

MAXIMUMRATINGS

Modules per 40' container: 660 pieces

CAUTION: READ SAFETY AND INSTALLATION INSTRUCTIONS BEFORE USING THE PRODUCT.

© 2020 Trina Solar Co.,Ltd. All rights reserved. Specifications included in this datasheet are subject to change without notice. Version number: TSM_EN_2020_APAC_C www.trinasolar.com

144 LAYOUT MODULE